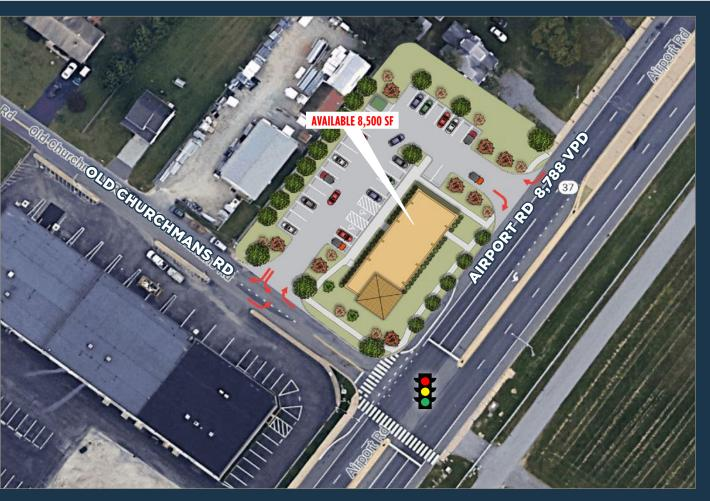
201 AIRPORT ROAD | NEW CASTLE, DE 19720

FULLY APPROVED NEW CONSTRUCTION OFFICE/MEDICAL SPACE

UP TO 8,500 SF FOR LEASE



PROPERTY HIGHLIGHTS

- SHOVEL READY WITH 9-12 MONTH COMPLETION
- EXCELLENT VISIBILITY ON AIRPORT ROAD
- BUILDING SIGNAGE OPPORTUNITY
- 45 PARKING SPACES
- ADJACENT TO NEW CASTLE AIRPORT
- EASY ACCESS TO I-95 AND ROUTES 1, 7, 13 & 273
- EXCELLENT NEARBY AMENITIES: CHRISTIANA MALL, CHRISTIANA HILTON, DELAWARE PARK, NUMEROUS RESTAURANTS, BANKS & SHOPPING CENTERS

DEMOGRAPHICS	1 MILE	3 MILES	5 MILES
EST. POPULATION 2021	2,952	56,489	185,943
EST. DAYTIME POP. 2021	6,960	74,180	158,007
EST. HOUSEHOLDS 2021	1,148	22,244	72,429
EST. AVG. HH INCOME 2021	\$93,310	\$84,406	\$85,832

AIRPORT ROAD TRAFFIC COUNT: 8,788 *DELDOT 2020

FUSCOMANAGEMENT.COM



CONTACT

BRETT DICLEMENTE bdiclemente@ngkf.com **PH** 302-472-8035

WILLS ELLIMAN, CCIM twelliman@ngkf.com PH 302-655-2081

NEWMARK

nmrk.com



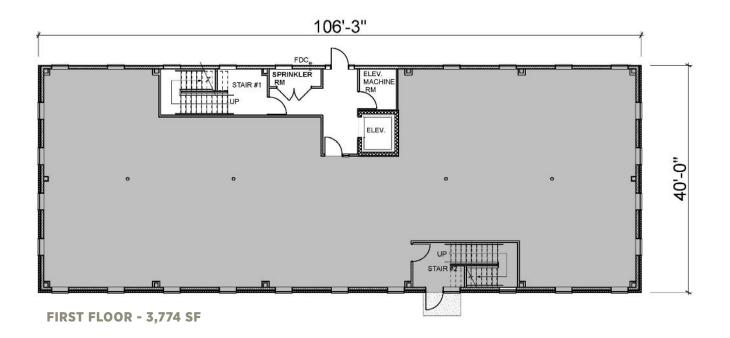
201 AIRPORT ROAD | NEW CASTLE, DE 19720

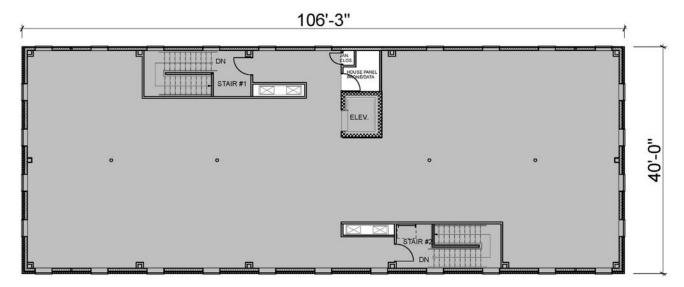




201 AIRPORT ROAD 201 AIRPORT ROAD | NEW CASTLE, DE 19720

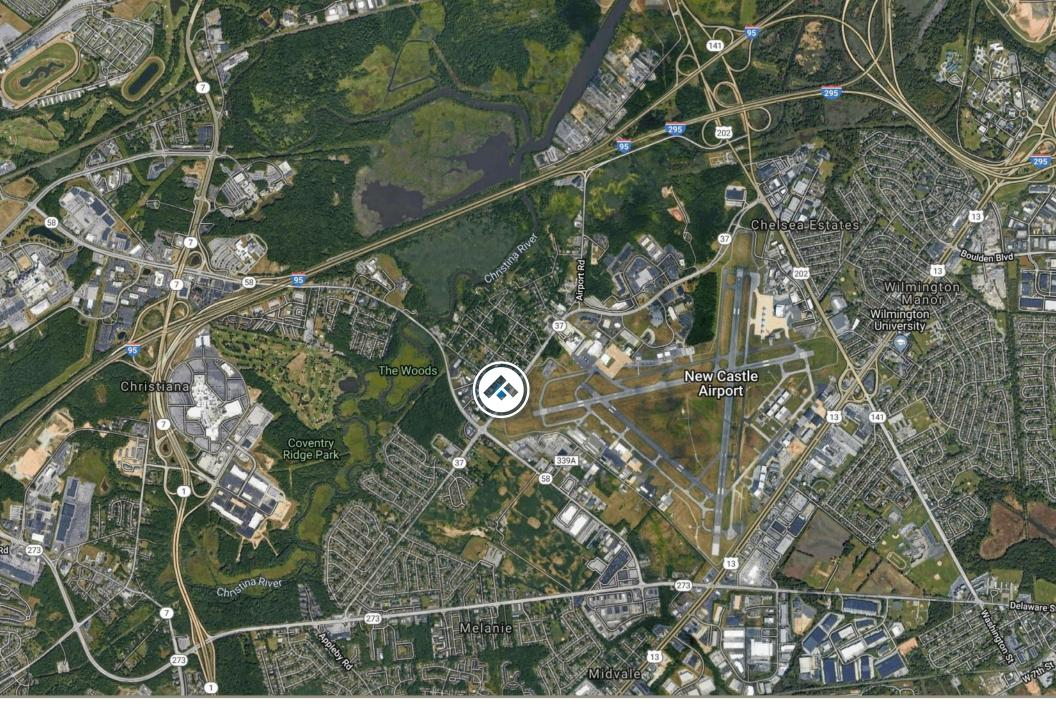






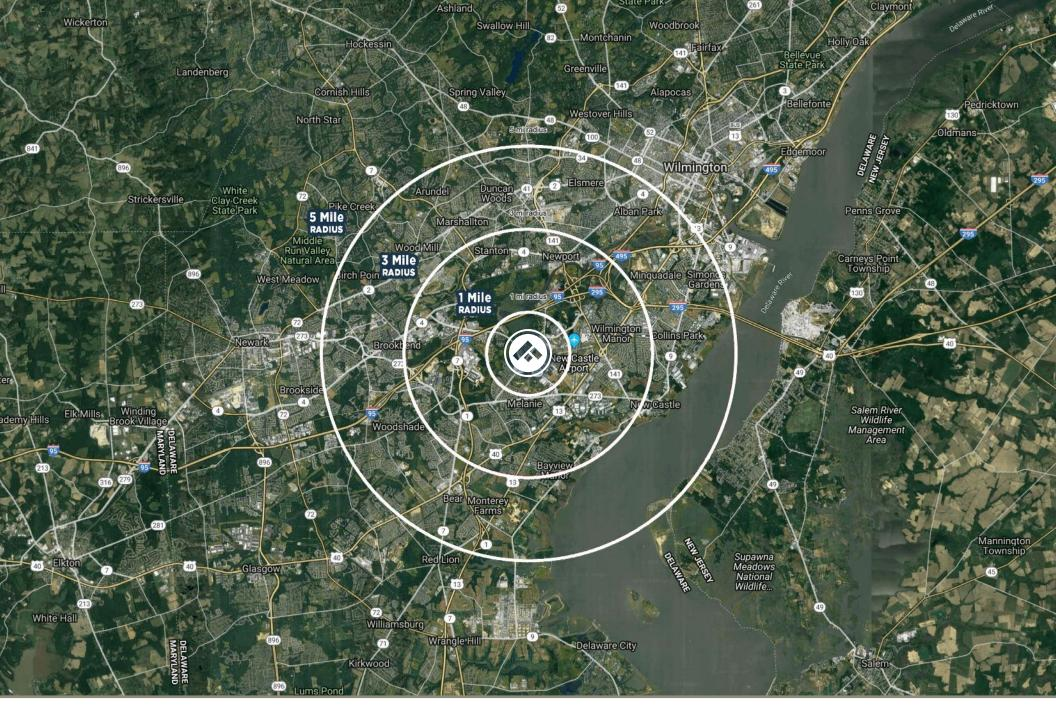
SECOND FLOOR - 4,141 SF





201 AIRPORT ROAD | NEW CASTLE, DE 19720





201 AIRPORT ROAD | NEW CASTLE, DE 19720





Delivering Great Space to Delaware Business Since 1965

NO WARRANTY OR REPRESENTATION, EXPRESS OR IMPLIED, IS MADE AS TO THE ACCURACY OF THE INFORMATION CONTAINED HEREIN, AND THE SAME IS SUBMITTED SUBJECT TO ERRORS, OMISSIONS, CHANGE OF PRICE, RENTAL OR OTHER CONDITIONS, PRIOR SALE, LEASE OR FINANCING, OR WITHDRAWAL WITHOUT NOTICE, AND OF ANY SPECIAL LISTING CONDITIONS IMPOSED BY OUR PRINCIPALS NO WARRANTIES OR REPRESENTATIONS ARE MADE AS TO THE CONDITION OF THE PROPERTY OR ANY HAZARDS CONTAINED THEREIN OR ARE ANY TO BE IMPLIED